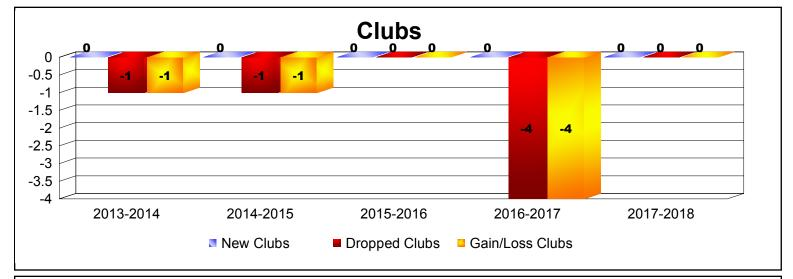
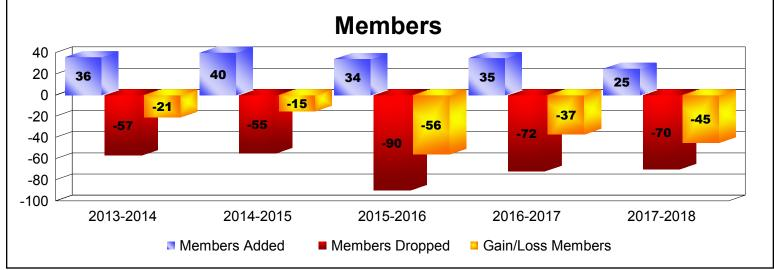
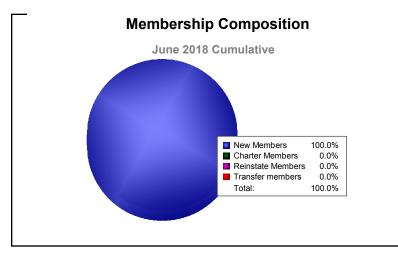
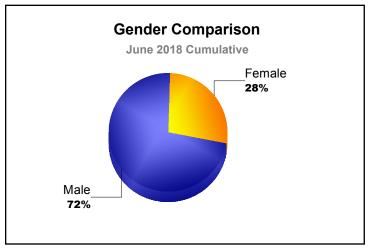
District 101 N As of June 2018 Cumulative

Year	New Clubs	Dropped Clubs	Gain/ Loss Clubs	New Members	Charter Members	Reinstate Members	Transfer Members	Total Member Added	Total Members Dropped	Gain/ Loss Members
2013-2014	0	-1	-1	35	0	1	0	36	-57	-21
2014-2015	0	-1	-1	39	0	1	0	40	-55	-15
2015-2016	0	0	0	31	0	3	0	34	-90	-56
2016-2017	0	-4	-4	32	0	1	2	35	-72	-37
2017-2018	0	0	0	25	0	0	0	25	-70	-45
Average	0	-1	-1	32	0	1	0	34	-69	-35









MBR0065 Page 1 of 1 8/27/2018 9:27:55AM